Daily Market Outlook

22 April 2021

OCBC Bank

FX Themes/Strategy

- Slight risk-off tone early in the global day gave way to positive US/EZ equities, which then provided some support for overall risk sentiment.
 The FX Sentiment Index (FXSI) tilted back into the Risk-On zone, continuing to dither on the Risk-Neutral / Risk-On boundary.
- The USD traded within narrow ranges against the EUR and JPY. The antipodeans got a boost from a risk-positive tone and the CAD in the NY session to end higher.
- The USD-CAD outperformed overnight, with the BOC first out of the gates in terms of tapering asset purchases. In a positive statement overall, the guidance on inflation and output gap seemed to imply that rate hikes may be on the table by late-2022 perhaps earlier than what the market expected the BOC to communicate and ahead of other major central banks. Expect the BOC's stance to place a cap above the USD-CAD going forward, although further downside in the immediate term will require a cleaner break of the 1.2500 support. Continue to favour the CAD within the G-10 space in the medium term.
- Expect consolidation within the FX space ahead of the ECB meeting later today (1145 GMT). Nevertheless, with no significant shifts in policy stance expected, the market may have to parse comments on the PEPP guidance (may not be much here too, given that a full assessment is only due in June), and its attendant impact on the bund-UST spread. Further out, any shift in RBA's stance to be more alike to the BOC may see the AUD supported in the mid-term, however, that is not the base case for now.
- USD-Asia: Positive lead on for Asian currencies on the back of risk-on and firm equities overnight. Nevertheless, risk has been fickle of late, leaving USD-Asia lacking clear directionality. Lower than expected USD-CNY fix (6.4903) this morning perhaps gave the stamp of approval for the USD-CNH to move further on the downside. If the USD remains directionless, do not rule out a larger move in the USD-CNH towards the 6.4000 area.
- **USD-SGD:** The SGD NEER stands this morning at +1.18% above the perceived parity level (1.3440) this morning, with the +1.20% to +1.25% range still seen capping. The **USD-SGD** held within a tight 1.3280 to 1.3320 range. Continue to expect limited downside impetus for now, barring another leg lower for the USD.

Frances Cheung, CFA
Rates Strategist
+65 6530 5949
FrancesCheung@ocbc.com

Terence Wu
FX Strategist
+65 6530 4367
TerenceWu@ocbc.com

Treasury Research
Tel: 6530-8384

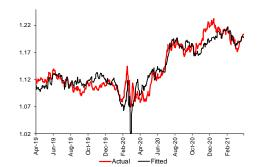
Daily Market Outlook

22 April 2021

EUR-USD

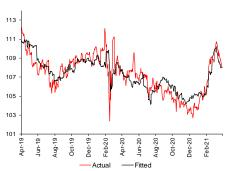
Supported. The EUR-USD should remain consolidative ahead of the ECB meeting later today (1145 GMT). The risk is for the ECB to lean less-dovish, especially on the rhetoric surrounding asset purchases. Retain a positive bias for now, with the immediate target at 1.2080. A dip below 1.1980 would ease upside bias.

OCBC Bank



USD-JPY

Precarious. The USD-JPY has thus far continued to close above the 108.00 support. A close below that level would add to the downside impetus, and risk 107.70/80, especially if the back-end UST yields remain soggy. Pair needs to retake 108.60 to regain upside bias.



AUD-USD

Consolidate. Some early pressure on Wed on risk-off, but the AUD-USD then saw support from positive US equities and firming CAD and CNH. Sideways risk leaves the pair with limited directionality, but the renewed strengthening momentum in the RMB complex may be a positive. Expect the pair to lift towards the top end of the recent 0.7700 to 0.7820 range.



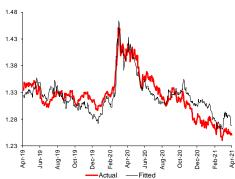
GBP-USD

Consolidate. The GBP-USD consolidated between the 1.3900 and 1.3950 range on Wed. The 1.4000 resistance remains under pressure for now – though a firmer catalyst and a more sustained uptick in risk sentiment still not forthcoming just yet. Interim range between 1.3800 and 1.4000 holds, but the risk is to the upside.



USD-CAD

Sell on rallies. The CAD recovered from Tue's underperformance as the BOC came in more positive than expected. The 1.2450/00 support zone again into play for the USD-CAD. Any further breach would leave the pair targeting the 1.2370/00 March lows. Stay negative on CAD-crosses as well.



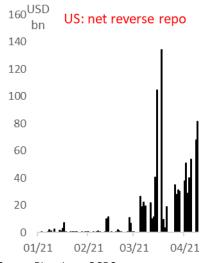
Daily Market Outlook

22 April 2021

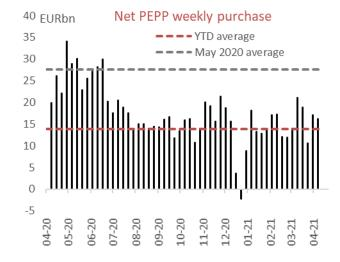


Rates Themes/Strategy

- USTs were little changed on the day, recouping intraday losses postauction. The 20Y auction went well, with direct bidders taking 20.2% of the offer. Treasuries are in a consolidation mode amid a light data calendar and ahead of FOMC next week. The Eurodollar and Fed fund futures have pared back hawkish hike expectation at the Dec 22 contract over the past couple of weeks.
- Front-end liquidity has stayed flush, with the Treasury set to pay down USD43bn of cash (injecting liquidity to the market) this week. The Fed's reverse repo operation absorbed yet a bigger amount at USD81.3bn. The liquidity situation keeps the possibility alive that the Fed may tweak the IOER and/or o/n RRP rate, or at least fine tune the reverse repo operations.
- In the EUR space, market awaits any hint regarding the ECB's thought on the path to withdrawing market support, while the quarterly joint assessment to determine the pace of PEPP within the existing envelope is not due yet. The "step-up" in the weekly purchases have not been spectacular so far in this quarter, with only one week having net purchase above EUR20bn. Inflation expectations in Europe have been risen steadily since Oct 2020, and nominal yields are lagging with the gap wider than in UST's case pointing to more room for a catch-up. With lower absolute yield levels, core EGB yields are still likely to move less rapidly than UST yields in bp term, but this outperformance may become less pronounced going forward.
- The issue size of the 15Y SGS has been announced at SGD1.7bn, on the low side of expectation. There is every flexibility to adjust the size of SGS (Market Development) supply to pave way for SINGA bond, if needed. Long-end SGS are likely to outperform USTs from here.



Source: Bloomberg, OCBC



Source: Bloomberg, OCBC

Daily Market Outlook

22 April 2021

IDR:

IndoGBs have benefitted from a relatively stable USD/IDR, and the favourable real yield differentials have seen pockets of foreign inflows. That said, a sustainably upbeat risk sentiment is needed for investors to focus on this medium-term real yield differential consideration, rather than FX volatility and short-term nominal carry. After the latest bout of retracement in IndoGB yields, the nominal spreads have become less appealing. We are at best neutral IndoGBs from here. At auctions, while incoming bids and the "acceptance rate" have been higher recently, there is still some misalignment between the yield levels as seen appropriate by the government and the market levels.

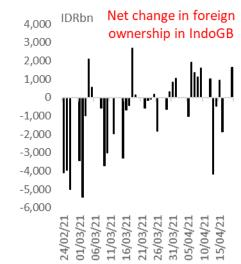
MYR:

The 3Y MGS auction was well received, at a b/c ratio of 2.08x and with bids around WI levels. MGS yields were again little changed, and 3% remains a resistance for the 10Y bond. The MGS curve is not as steep as before the recent adjustment lower in long-end yield; the steepness is around 6M average across the 3s10s segment - this segment is likely to trade in the 88-95bp range near-term. Further ahead, on our expectations for stable EPF holdings, and as external borrowing helps alleviate some domestic supply pressure, market sentiment shall improve.

SGD:

The issue size of the 15Y SGS has been announced at SGD1.7bn, on the low side of expectation. There are two more auctions of long-end bonds beyond April, and if those issue sizes are also tweaked lower, then that shall pave the way for the first SINGA bond issuance in Q4. There is every flexibility to adjust the size of SGS (Market Development) supply to cater for demand if needed, as the proceeds from SGS (Market Development) is not for funding spending after all. Meanwhile, there may be some demand coming back to the long end, with investors staying at the sidelines earlier in the year awaiting SINGA bond details. We expect long-end SGS to outperform UST, with the 10Y SGS yield likely moving back to below its USD counterpart.





Source: Bloomberg, OCBC

Daily Market Outlook

22 April 2021



Daily Market Outlook

22 April 2021



Treasury Research & Strategy

Macro Research

Selena Ling

Head of Research & Strategy LingSSSelena@ocbc.com

Carie Li

Hong Kong & Macau

carierli@ocbcwh.com

Tommy Xie Dongming

Head of Greater China Research

Xi<u>eD@ocbc.com</u>

herberthtwong@ocbcwh.com

Herbert Wong

Hong Kong & Macau

FX/Rates Strategy

Frances Cheung

Rates Strategist

FrancesCheung@ocbc.com

Credit Research

Andrew Wong

Credit Research Analyst WongVKAM@ocbc.com **Terence Wu** FX Strategist

Ezien Hoo

TerenceWu@ocbc.com

Credit Research Analyst

EzienHoo@ocbc.com

Wong Hong Wei

Wellian Wiranto

Malaysia & Indonesia

WellianWiranto@ocbc.com

WongHongWei@ocbc.com

Howie Lee

Thailand, Korea & Commodities

HowieLee@ocbc.com

Seow Zhi Qi Credit Research Analyst

Credit Research Analyst ZhiQiSeow@ocbc.com

This publication is solely for information purposes only and may not be published, circulated, reproduced or distributed in whole or in part to any other person without our prior written consent. This publication should not be construed as an offer or solicitation for the subscription, purchase or sale of the securities/instruments mentioned herein. Any forecast on the economy, stock market, bond market and economic trends of the markets provided is not necessarily indicative of the future or likely performance of the securities/instruments. Whilst the information contained herein has been compiled from sources believed to be reliable and we have taken all reasonable care to ensure that the information contained in this publication is not untrue or misleading at the time of publication, we cannot guarantee and we make no representation as to its accuracy or completeness, and you should not act on it without first independently verifying its contents. The securities/instruments mentioned in this publication may not be suitable for investment by all investors. Any opinion or estimate contained in this report is subject to change without notice. We have not given any consideration to and we have not made any investigation of the investment objectives, financial situation or particular needs of the recipient or any class of persons, and accordingly, no warranty whatsoever is given and no liability whatsoever is accepted for any loss arising whether directly or indirectly as a result of the recipient or any class of persons acting on such information or opinion or estimate.

This publication may cover a wide range of topics and is not intended to be a comprehensive study or to provide any recommendation or advice on personal investing or financial planning. Accordingly, they should not be relied on or treated as a substitute for specific advice concerning individual situations. Please seek advice from a financial adviser regarding the suitability of any investment product taking into account your specific investment objectives, financial situation or particular needs before you make a commitment to purchase the investment product. OCBC Bank, its related companies, their respective directors and/or employees (collectively "Related Persons") may or might have in the future interests in the investment products or the issuers mentioned herein. Such interests include effecting transactions in such investment products, and providing broking, investment banking and other financial services to such issuers. OCBC Bank and its Related Persons may also be related to, and receive fees from, providers of such investment products. There may be conflicts of interest between OCBC Bank, Bank of Singapore Limited, OCBC Investment Research Private Limited, OCBC Securities Private Limited or other members of the OCBC Group and any of the persons or entities mentioned in this report of which OCBC Bank and its analyst(s) are not aware due to OCBC Bank's Chinese Wall arrangement.

This report is intended for your sole use and information. By accepting this report, you agree that you shall not share, communicate, distribute, deliver a copy of or otherwise disclose in any way all or any part of this report or any information contained herein (such report, part thereof and information, "Relevant Materials") to any person or entity (including, without limitation, any overseas office, affiliate, parent entity, subsidiary entity or related entity) (any such person or entity, a "Relevant Entity") in breach of any law, rule, regulation, guidance or similar. In particular, you agree not to share, communicate, distribute, deliver or otherwise disclose any Relevant Materials to any Relevant Entity that is subject to the Markets in Financial Instruments Directive (2014/65/EU) ("MiFID") and the EU's Markets in Financial Instruments Regulation (600/2014) ("MiFIR") (together referred to as "MiFID II"), or any part thereof, as implemented in any jurisdiction. No member of the OCBC Group shall be liable or responsible for the compliance by you or any Relevant Entity with any law, rule, regulation, guidance or similar (including, without limitation, MiFID II, as implemented in any jurisdiction).

Co.Reg.no.:193200032W